Curious George Visits the Library



USER'S GUIDE

CURIOUS GEORGE™VISITS THE LIBRARY

USER'S GUIDE



Product Designed By:

DLM, Inc.

Programmed By:

Ahead Designs

Computer Art:

David Estus
Hi-Res Secrets

Sound Effects:

Avant-Garde Creations, 1984

Editorial Support:

Donna Craighead, Ph.D. Project Editor, Software

Sandra Barniea

Software Documentation

Mike Horry

Technical Support

Chris Lamb

Programming Support

Vicki Langeliers Package Design

Copyright © 1989 by DLM Teaching Resources. Curious George © 1941, 1983, Rey.

All rights reserved. No part of this material shall be reproduced or transmitted in any form or by any means, electronic or mechanical, including photocopying, recording, or by any information or retrieval system, without written permission from the Publisher.

Printed in U.S.A.

TABLE OF CONTENTS

MEET CURIOUS GEORGE 1
GETTING STARTED
BEGINNING THE PROGRAM
Participating in the Interactive Story 8 Options for the Interactive Story 10 Selecting Position Words 17
EDUCATIONAL ACTIVITIES
EDUCATIONAL MATERIALS 10





Curious George is up to his old tricks again! This time, George becomes lost while exploring the library. In his search for the man in the yellow hat, he discovers how much fun libraries can be while introducing position words and concepts.

Curious George™ Visits the Library offers children a unique learning experience. The program contains an interactive story featuring position words and three educational activities that reinforce the position words. The children become involved in the story by helping George find his friend as they practice these words: on, off, in back of, next to, in, out, over, under, on top of, in front of, up, and down.



GETTING STARTED

Curious George Visits the Library is a double-sided disk. You use the first side of the disk (the side with label) to load the program. Once the program is loaded, you can advance to the main menu where you can select one of the four menu choices. If you are using a 5½" disk and select the "Curious George Visits the Library" interactive story, the screen will prompt when to turn the disk over. If you select one of the three educational activities, it is not necessary to turn the disk over. If you are using a 3.5" disk, the program is contained on one side and it is not necessary to turn the disk over.

There are two ways to begin the interactive story "Curious George Visits the Library." You should review both choices before loading the program.

Choice 1—Use All Position Words. You can press any key (other than **S** or **C**) on the title screen to advance to the program's main menu where the interactive story option is located. By following this procedure, you will see all six pairs of position words presented in the interactive story "Curious George Visits the Library." These position words will appear in a different order (randomly) each time the child begins the story.

Choice 2—Specify Position Words. You can press **C** on the program's title screen to view the Options screen. From here you can select what pair(s) of position words you want presented in the interactive story. (See Controlling the Interactive Story.)

Loading the Program

The program requires an Apple* II+, IIe, IIc, or IIcs computer with 64K of memory, monitor, and one disk drive. Loading the program is a simple procedure.

STEP

Loading the Program

- 1. Place the program disk in the drive (label up) and close the door.
- 2. Turn on the monitor and computer. The program loads automatically.
- 3. On the title screen, you see scrolling messages that offer several choices. You can press
 - Any key to advance to the main menu
 - C to select pair(s) of position words for the interactive story
 - S to turn the sound on or off.

^{*}Apple is the trademark of Apple Computer, Inc.

SPACEBAR










ESC

Keychart

- Advances the interactive story
- Registers option selections on menus
- Registers answers in activities
- Repeats the last segment of the interactive story
- Offers options for controlling the interactive story
- Turns sound on or off
- Accesses help screen
- Returns to main menu

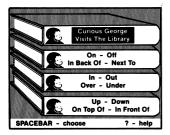


BEGINNING THE PROGRAM

Since Curious George Visits the Library is designed for young children, it is recommended that you use the program with the children the first time to familiarize them with the options and activities. Once all activities are explained and understood, the children can enjoy the program over and over.

Using the Main Menu

The program options are listed on the main menu. The first option, "Curious George Visits the Library," contains the interactive story about George's adventure in the library. The other three options are the educational activities that reinforce the position words. Each educational activity represents a set of four position words.



To choose an option, press the **SPACEBAR** when the option is highlighted. An explanation of each of the program's options follows.

- Curious George Visits the Library—interactive story introducing the concepts of on, off, in back of, next to; in, out, over, under; and on top of, in front of, up, down.
- On-Off, In Back Of-Next To—offers two educational activities reinforcing these position words.
- In-Out, Over-Under—presents two educational activities reinforcing these position words.
- On Top Of-In Front Of, Up-Down—contains two educational activities reinforcing these position words.



THE INTERACTIVE STORY

Children will enjoy following George through the library. They watch his misadventures as he searches for his friend. The children help George look for his friend while practicing position words. To begin the interactive story, the children select the "Curious George Visits the Library" option on the main menu. They press the **SPACEBAR** when prompted to advance through the story.

Participating in the Interactive Story

Completing the interactive story involves a twostep process— children read about George's adventure and they answer questions that test their knowledge of position words. In the beginning of the story, the children read along as George dashes into the library ahead of his friend and becomes lost. They press the **SPACEBAR** to advance the story. As the story continues, the children are asked to participate by identifying position words describing what they see on the screen. For example, the children see George knock books off a table. Then, they are asked to help George place the books back on the table. To do this, the children watch as George places the books on and off the table. When George is in the correct position (placing the books on the table), they press the **SPACEBAR** to register an answer.

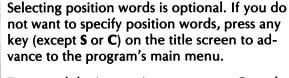
The children can press ? if they need help before answering. This action causes the position words to appear on the screen as a clue. After answering the questions about a set of position words, the children can press A to repeat the questions if desired.

The children continue to watch George and answer questions as different position words are presented in various scenes. At the end of the story, George finds his friend and they check out books together.

Options for the Interactive Story

Before beginning the program, you can select which pairs of position words you want to appear in the interactive story. This flexibility is helpful in the classroom situation when the teacher wants to specify word pairs for the children to practice.

NOTE



To control the interactive story, press **C** on the program's title screen. The Option screen appears displaying the following options:

- Select Words—advances to a second screen that contains position word options.
- Start Story—begins the interactive story.
- See Instructions—presents instructions for the interactive story.
- Main Menu—returns to the program's main menu.







Selecting Position Words

- 1. Press C on the title screen after loading the program. The Option screen appears.
- 2. Choose the Select Words option on the Option screen. The Select Words screen appears.
- 3. Press the **SPACEBAR** when the word pair you want is highlighted. An asterisk is displayed next to the selection. Continue choosing as many word pairs as desired.
- 4. Choose the Start Story option after all word pairs are identified.



EDUCATIONAL ACTIVITIES

Curious George Visits the Library offers educational activities to reinforce the position words presented in the interactive story. These educational activities are listed on the main menu as position word sets: On-Off, In Back Of-Next To; In-Out, Over-Under; On Top Of-In Front Of, Up-Down. The children complete two separate activities for each comparison set.

Levels of Difficulty

There are two levels of difficulty that can be selected for each educational activity. These levels include Level 1 (easy) and Level 2 (advanced). Both levels are contained on the Difficulty screen that automatically appears after selecting an educational activity from the main menu.

- Level 1—allows young children who have less experience with identifying position words to gain practice using objects and situations presented previously in the interactive story.
 For example, the children would help George place the books on or off the library table.
- Level 2—challenges children familiar with position words to apply their knowledge to situations not presented in the interactive story.
 For example, in the first activity, the children look at two pictures not included in the interactive story such as a frog on and off a lily pad. Then the children decide which picture depicts the postion word displayed on the screen.

Completing the Activities

After selecting an educational activity from the main menu, the children choose one of the two levels of difficulty available for each activity. (See Levels of Difficulty.) As the activity begins, the children are shown an example of how to complete the activity. In this example, the computer controls all of the activity on the screen. Afterwards, the message "Now you try" appears. This is the children's signal to begin to play. Instructions for completing Level 1 activities and Level 2 activities follow.

Level 1—Activity One

Read the position word displayed and watch George's actions. When George is in the position matching the word, press the **SPACEBAR** to register an answer. If the choice is correct, one picture of George is awarded. If the answer is incorrect, a clue appears and you can try again.

Continue the activity until four words are matched. The second activity begins immediately after George rewards the correct answers in the first activity.

Lèvel 1—Activity Two

Look at George's position on the screen. Read the position words as they cycle. When the position word appears that describes George's location, press the **SPACEBAR** to register an answer. If the choice is correct, one picture of George is awarded. If the attempt is incorrect, a clue is given and you can try again.

After selecting the correct answer, type the position word. Continue the activity until four words are matched. George rewards each correct answer.

Level 2—Activity One

Look at both pictures displayed on the screen. Next, read the position word. When George points to the picture that depicts the position word, press the **SPACEBAR** to register an answer. If the choice is correct, one picture of George is awarded. If the attempt is incorrect, a clue is given and you can try again. Continue the activity until four words are matched. George rewards each correct answer.

Level 2—Activity Two

Look at the picture displayed. Next, read the position words that cycle on the screen. When the word appears that matches the picture, press the **SPACEBAR** to register an answer. If the choice is correct, one picture of George is awarded. If the attempt is incorrect, a clue is given and you can try again.

After selecting the correct answer, type the position word. Continue the activity until four words are matched. George rewards each correct answer.



EDUCATIONAL MATERIALS

Curious George Visits the Library includes fun-touse educational materials for children to enjoy. These materials extend the educational value of the program by providing a variety of additional activities for the children to complete. The materials include the following:

- Colorful Curious George™ Poster—delights children of all ages and encourages them to return to the program time after time.
- Four Reproducible Master Worksheets challenge children to practice the position word concepts presented in the program. The sheets can be found on the back of the poster. In the sheets "Where is the Object?" Part 1 and Part 2, children match the position word with the picture and write the word. The "Find the Words" Part 1 and Part 2 worksheets encourage children to match a position word with a picture and use the word in a sentence.

The poster and worksheets bring the excitement of Curious George's adventure to the learning environments of both home and school.

LIMITED WARRANTY

Developmental Learning Materials warrants this software product against defects in materials and construction for a period of six months. If, during that time, you cannot properly load or run the program, you may return it to DLM for a free replacement. Write DLM Customer Service, One DLM Park, Allen, Texas 75002.

This limited warranty does not apply if the product has been damaged by accident, abuse, or modification.

Back-Up and Replacement Copies

The program diskettes are protected to prevent duplication. You may purchase back-up copies or replacements for worn or damaged diskettes for \$15 per copy, plus shipping and handling. Write DLM Customer Service, One DLM Park, Allen, Texas 75002.

DLM Software: A name you can trust.

A respected publisher of educational materials for more than 15 years, DLM lends its expertise to the field of microcomputer learning.

Developmental Learning Materials

Apple Computer, Inc., makes no warranties, either expressed or implied, regarding the enclosed computer software package, its merchantability, of its fitness for any particular purpose.

Innovative Educational Software Available from DLM

LANGUAGE ARTS

Language Carnival 1 & 2 Spelling Mastery Boppie's Great Word Chase

Arcademic Skill Builders in Language Arts

Spelling Wiz Word Invasion Word Man Word Master Word Radar Verb Viper

READING

Scoop Mahoney, Investigative Reader Construct-A-Word I & II Hint And Hunt I & II Syllasearch I, II, III, IV Word Wise I. II. III

WRITING

The Writing Adventure

GEOGRAPHY

U.S. Atlas Action World Atlas Action

EARLY CHILDHOOD

Curious George in Outer Space Curious George Visits the Library Curious George Goes Shopping

Alphabet Circus Animal Photo Fun Comparison Kitchen Fish Scales Number Farm Shape and Color Rodeo

MATH/PROBLEM SOLVING

MATH MASTERS Addition and Subtraction MATH MASTERS Multiplication and Division Fraction Fuel-Up Freddy's Puzzling Adventures Sailing Through Story Problems

Arcademic Skill Builders in Math

Alien Addition Alligator Mix Demolition Division Dragon Mix Meteor Multiplication Minus Mission

Arcademic Intermediate Math

Decimal Discovery Fast-track Fractions

CREATE YOUR OWN CONTENT

Arcademic Drill Builders

Alien Action Alligator Alley Idea Invasion Make-A-Match Meteor Mission Wiz Works

CREATIVE ARTS


Create with GARFIELD!
Create with GARFIELD! Deluxe Edition
GARFIELD Companion Disk
GARFIELD Trivia Game

Teddy Bear•rels of Fun

Go to your favorite retail store or call DLM customer service at

800-527-4747

In Texas: 800-442-4711





Go to your favorite retail store or call DLM customer service at

800-527-4747

In Texas: 800-442-4711